

Forefoot & midfoot surgery



# Brochure

PECA®- C Ø 4: Beveled compressive implants



Beveled head - Cortical anchorage maximization
Exact-T<sup>®</sup> recess - Precision
Dual partially threaded - Compression

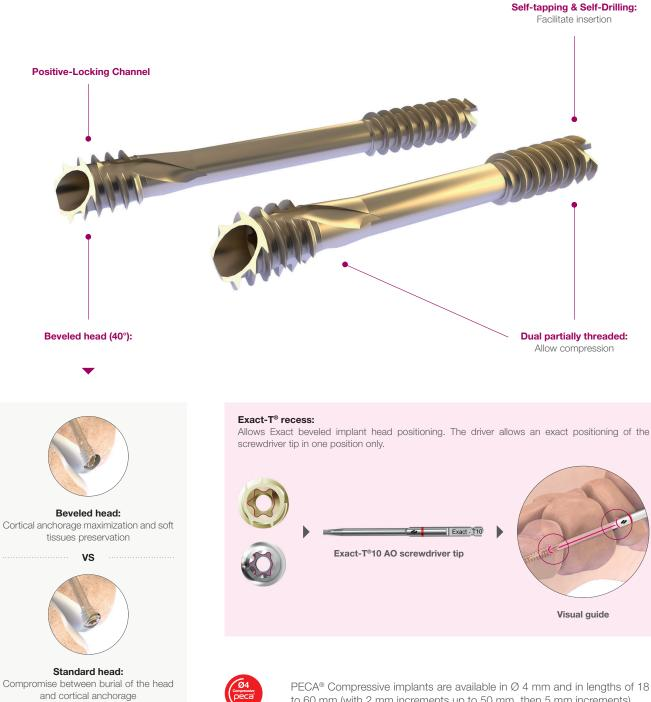




Peca® Compressive Implants were intended for the fixation of osteotomy and arthrodesis of the foot. The implant is equipped with a beveled head and partially threaded cutting flutes allow compression by seating flush with the near cortex, preserving soft tissue structures.

# Key features

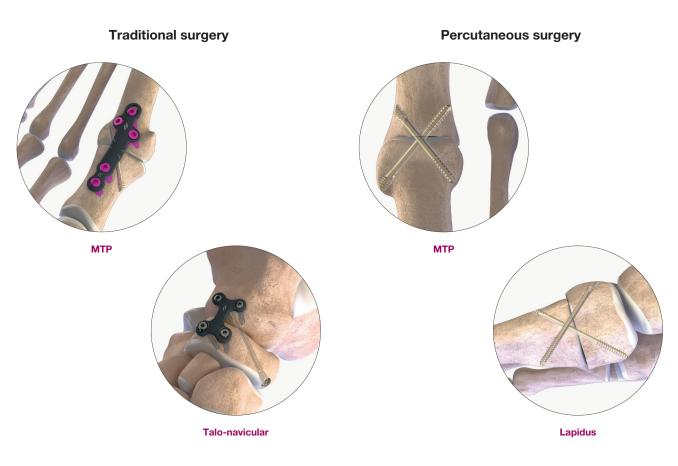
### Cannulated implant titanium alloy TA6V ELI



to 60 mm (with 2 mm increments up to 50 mm, then 5 mm increments).

# Multiple indications

Peca® Compressive Implants can be used for the percutaneous fixation of fresh fractures and arthrodesis in the foot and ankle. Peca®-C can be used in combination with the Airlock® & Presslock® Plating Systems for procedures requiring the rigidity of a plate and screw construct.




# Dedicated instrumentation

Ø 4 mm PECA® Compressive implant can be used:


. With PECA® set, with the optional addition of a countersink;

**PECA®** Set

. With AIRLOCK<sup>®</sup> set, with the addition of PECA<sup>®</sup> Compressive instruments.



#### AIRLOCK<sup>®</sup> Set



# References

#### **PECA®-C** implants

Length (mm)	Reference
18 mm	PS050118
20 mm	PS050120
22 mm	PS050122
24 mm	PS050124
26 mm	PS050126
28 mm	PS050128
30 mm	PS050130
32 mm	PS050132
34 mm	PS050134
36 mm	PS050136
38 mm	PS050138
40 mm	PS050140
42 mm	PS050142
44 mm	PS050144
46 mm	PS050146
48 mm	PS050148
50 mm	PS050150
55 mm	PS050155
60 mm	PS050160

PECA®-C specific instruments

Description	Reference
K-wire Ø 1.4 Lg 150 TR/RD CrCo	CKW02005
AO Drill bit Ø3.2	XDB01018
Exact-T®10 AO screwdriver tip	XSD04004
Ruler Lg 150	XGA01009
Countersink Ø 3.7 - Nexis® / PECA®-C	XRE01007 *

\* Optional.

# Indications

The osteosynthesis screws are indicated for arthrosis, hallux valgus and other bone alignment defaults (pes cavus, flatfoot, malalignment secondary to previous trauma

Examples of post-operative X-Rays - MTP arthrodesis





#### **Please Note:**

Carefully read the enclosed Instructions For Use (IFU) and all packaging label information. Devices : Implants : Class IIb-CE1639 / Instruments : Class I / Class IIa-CE1639.

#### Movastep:

2, Allée Jacques Frimot - 35000 RENNES - France Tel : + 33 (0) 2 99 33 86 50 / Fax : + 33 (0) 9 70 29 18 95 contact@novastep-ortho.com / www.int.novastep.life

#### Reference: Nex-PECA-C-L-Ed3-01-24-EN